DC Social Justice Transformations Network Referral Initiatives Subnetwork Brief

Background

The DC Bar Foundation is the leading funder of civil legal aid in the District of Columbia. We are committed to the vision that residents of the District have equal access to justice, regardless of income. Our mission is to fund, support, and improve legal representation of people who are financially disenfranchised or who are otherwise underserved in the District of Columbia. Learn more: <u>dcbarfoundation.org</u>.

About This Project: The DC Social Justice Transformations Network (DCSJTN) creates space to meet, collaborate, and identify strategic action steps for establishing and advancing anti-racist, antipoverty, user-centered systems that promote the wellbeing of all District residents. We have begun by establishing a Coordinated Intake and Referral system in DC, ensuring fair and easy access to legal aid services. Using network data captured via PARTNER and in collaboration with Visible Network Labs, the project identifies strengths and opportunities to enhance collaboration.

Method: A social network analysis examined partnerships, member engagement, and perceptions of the network's outcomes. Members provided feedback on the network's effectiveness and the existing ecosystem supporting legal aid access. This subnetwork brief focuses on the DCSJTN's referral initiatives.

Network Structure

This is a map of the referral network within the DCSJTN. This map shows each organization represented as a circle (node). The lines among the nodes represent all relationships that were reported by respondents that involve referrals.

Nodes are colored by the organizational types.

The node labels, their corresponding organization names, and their organizational types are listed in the Aggregate Report.

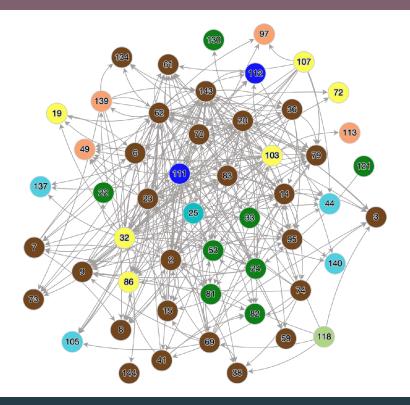
Organizational Type*

- 🔵 Academia (4)
- 🛑 Business (1)
- Community Organization (4)
- Government (2)
- Health & Social Services (6)
- 🔵 Legal (8)
- Legal Aid Provider (26)
- 🔵 Philanthropy (1)

58 organizations reported 298 relationships in the referral network



- Network Composition: The subnetwork comprises 58 organizations and 298 relationships exchanging client referrals, indicating a collaborative effort to address community needs. Most organizations serve all eight district wards of Washington, DC.
- Key Players: Organizations receiving and/or making the most referrals are predominantly legal aid providers.
- Focus Areas: Many organizations in the referral network focus on housing, immigration, and public benefit issues.
- Partnership Perceptions: Respondents within the referral network reported high levels of value and very high levels of trust in their partners. Partnerships within the referral network are assessed more positively than in the DCSJTN as a whole



Key Players in the Referral Network

The tables below list the top ten organizations receiving the most referrals and the top ten organizations making the most referrals. Organizations that appear in both tables are bolded.

All ten organizations receiving the most referrals are legal aid providers, with six of them indicating that expertise in legal aid/the justice system is their most important contribution to the DCSJTN. The ten organizations making the most referrals are somewhat more varied, including government entities, health and social services providers, and legal firms. Apart from expertise in legal aid/the justice system, their most important contributions include facilitation/leadership, advocacy skills and resources, and services.

Top 10 Organizations Receiving the Most Referrals

| Organization | Map Label | Number of Referrals Received | Organizational Type | Most Important Resource Contribution |
|--|--------------|------------------------------------|------------------------|---|
| Network for Victim Recovery of DC | 62 | 14 | Legal Aid Provider | Advocacy skills and resources |
| Legal Aid DC | 143 | 14 | Legal Aid Provider | Expertise in legal aid/the justice system |
| Tzedek DC | 79 | 14 | Legal Aid Provider | Expertise in legal aid/the justice system |
| Bread For The City | 9 | 13 | Legal Aid Provider | Expertise in legal aid/the justice system |
| Legal Counsel for the Elderly | 2 | 12 | Legal Aid Provider | Expertise in senior issues |
| Children's Law Center | 14 | 12 | Legal Aid Provider | Expertise in legal aid/the justice system |
| Neighborhood Legal Services Program of the District of Columbia | 61 | 12 | Legal Aid Provider | Expertise in legal aid/the justice system |
| DC Affordable Law Firm | 23 | 11 | Legal Aid Provider | Expertise in legal aid/the justice system |
| DC Bar Pro Bono Center | 95 | 11 | Legal Aid Provider | No data |
| Rising for Justice | 70 | 10 | Legal Aid Provider | Community connections |

Top 10 Organizations Making the Most Referrals

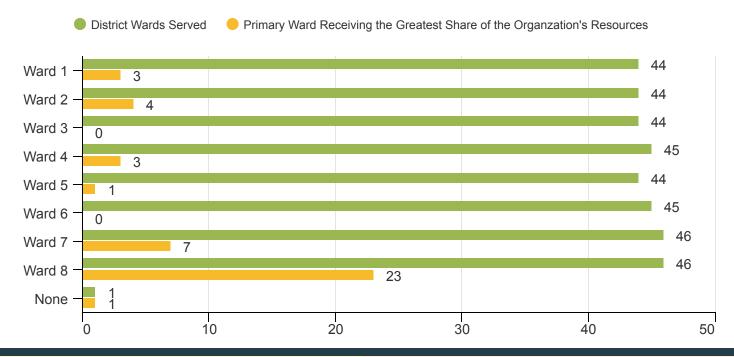
| Organization | Map Label | Number of Referrals Made | Organizational Type | Most Important Resource Contribution |
|---|--------------|--------------------------------|-----------------------------|---|
| DC Superior Court | 111 | 31 | Government | Expertise in legal aid/the justice system |
| DC Rape Crisis Center | 32 | 30 | Health & Social Services | Facilitation/Leadership |
| Network for Victim Recovery of DC | 62 | 29 | Legal Aid Provider | Advocacy skills and resources |
| Legal Aid DC | 143 | 26 | Legal Aid Provider | Expertise in legal aid/the justice system |
| Legal Counsel for the Elderly | 2 | 22 | Legal Aid Provider | Expertise in senior issues |
| DC KinCare Alliance | 20 | 22 | Legal Aid Provider | Expertise in legal aid/the justice system |
| Central American Resource Center (CARECEN) | 103 | 16 | Health & Social Services | Services |
| DC Affordable Law Firm | 23 | 14 | Legal Aid Provider | Expertise in legal aid/the justice system |
| DC Bar | 24 | 14 | Legal | Expertise in legal aid/the justice system |
| Quality Trust for Individuals with Disabilities | 69 | 13 | Legal Aid Provider | Advocacy skills and resources |

Composition of the Referral Network

Organizations in the referral network most commonly have the following focus areas in the context of issues related to legal aid and social justice: (n = 42 respondents)



Most respondents' organizations in the referral network provide services in all eight district wards of Washington, DC. Meanwhile, about half of the respondents indicate that ward 8 receives the greatest share of their organizations' resources.



The following roles are well-represented in DCSJTN's referral network: (n = 42 respondents)

| 88% | General participant in the network |
|-----|--|
| 40% | Coordinated Intake and Referral Work |
| 29% | Member of a DCSJTN working group |
| 26% | Content expert |
| 26% | Leader of a working group focused on specific issue or objective |

In comparison, these roles are less represented: (n = 42 respondents)

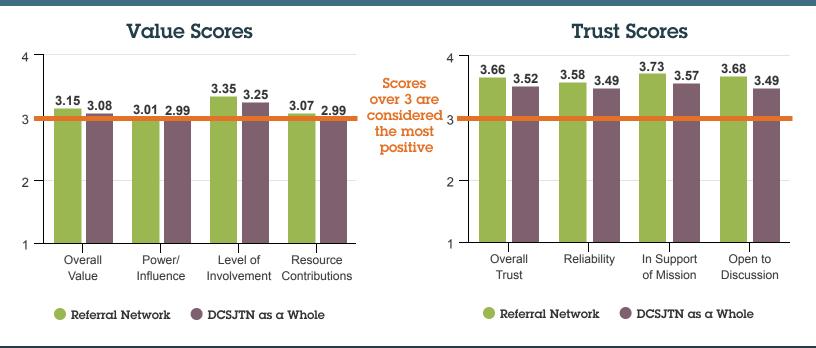
| 21% | Member of Network Action Team (NAT) |
|-----|--|
| 17% | Peer consultant to others in the network |
| 12% | Liaison to other networks or coalitions doing work related to DCSJTN |
| 5% | Funder/Fundraiser for network activities and initiatives |

Perceptions of Value and Trust in the Referral Network vs. DCSJTN

Respondents within the referral network reported high levels of value and very high levels of trust in their partners. Partnerships within the referral network are assessed slightly more positively than in the DCSJTN as a whole across all dimensions of value and trust.

The following charts show the network's average perceptions of partners along three dimensions of value and three dimensions of trust. Survey participants assessed each of their reported relationships on each of the three dimensions of trust/value according to a 4-point scale, with 1 = Not at all, 2 = A small amount, 3 = A fair amount, and 4 = A great deal. Scores over 3 are considered the most positive.

The referral network has an overall value score of **3.15 out of 4**. The trust score is **3.66 out of 4**, higher than the value score. Perceptions of value and trust are critical to building a network.



Effectiveness of the Coordinated Intake and Referral Program

When asked to assess the effectiveness of the coordinated intake and referral program, 13% of respondents within the referral network reported it has been "very effective," 33% reported "effective," while 10% reported "somewhat effective." Meanwhile, 45% of the respondents indicated they were not sure and no respondent reported "not effective."

(n = 40 respondents)

